# **Crystal Clock Oscillator**



# NZ2520SH

### **Standard Type**

#### **■** Application

For Automotive navigation system, Automotive audio equipment and Camera

For Smartphone, Tablet computers, Notebook PC, PC card, etc.

For Audioequipment and Wireless module

For Communication equipment for SDH/SONET, WiMAX, LTE, etc. and Base station

#### **■** Features

- Supports a wide temperature range from -40 to +125°C.
- Compact and light. Dimensions: 2.5 x 2.0 x 0.9 mm, weight: 0.02 g.
- This crystal clock oscillator can support low frequencies (from 1.5MHz) not easily achieved with crystal units of the same size.
- Supports a wide frequency range (80 to 170MHz).
- Taped units enable automatic mounting IR Reflow (lead free) is possible.
- · Lead-free.
- Conforms to AEC-Q100/200.





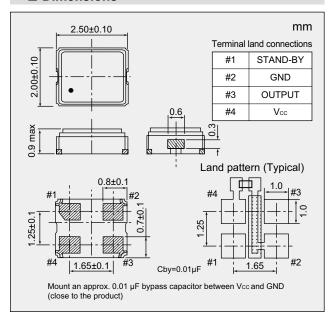
Absolute maximum rating Supply Voltage (Vcc) -0.3 to +4.0 V Storage Temperature Range -55 to +125 °C

#### ■ Specifications

Item			Model	NZ2520SH		
Output Specification				СМ	os	
Nominal Frequency Range			(MHz)	1.5 ≤ F ≤ 80	80 < F ≤ 170 (*1)	
Overall Frequency Tolerance			(×10 <sup>-6</sup> )	±100 to ±20 (*2)		
Operating Temperature Range			(°C)	[-40 to +125] to [-10 to +60] (*2)		
Supply Voltage			(V)	+1.8 to +3.3 (*1)		
Current	During Operation	+25 °C	(mA)	2.5 to 9.0	9.5 to 38.0	
Consumption Max.	During Standby	+25 °C	(µA)	20		
V <sub>OL</sub> Max. / V <sub>OH</sub> Min.			(V)	0.1 V <sub>CC</sub> / 0.9 V <sub>CC</sub>	0.2 V <sub>CC</sub> / 0.8 V <sub>CC</sub>	
Tr Max. / Tf Max. +1.8 V +2.5 to +3.3V		(22)	6 / 6 ( at 0.1 Vcc to 0.9 Vcc )	2 / 2 / at 0 2 \/ to 0 8 \/ \		
		+2.5 to +3.3V	(ns)	5 / 5 ( at 0.1 Vcc to 0.9 Vcc )	3 / 3 ( at 0.2 Vcc to 0.8 Vcc )	
Symmetry Min. to Max.			(%)	45 to 55		
Load (C <sub>L</sub> ) Max.			(pF)	15		
Start-up Time Max. (			(ms)	4		
Standby function				Available (Three-state)		

<sup>\*1.</sup> Supply Voltage: +2.5 to +3.3V (131 to 170MHz)

#### **■** Dimensions



### ■ Standby Function

#1 Input	#3 Output		
Level H (0.7 Vcc ≤ V <sub>IH</sub> ≤ Vcc) or OPEN is selected.	Oscillation output ON		
Level L (V <sub>L</sub> ≤ 0.3 V <sub>CC</sub> ) is selected.	High impedance		

# **Crystal Clock Oscillator**

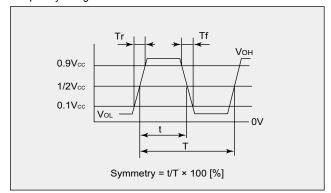


# NZ2520SH

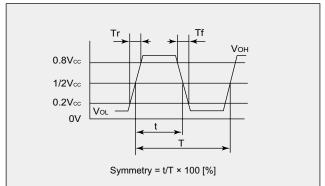
# **Standard Type**

### ■ Output Waveform < CMOS>

Frequency Range : 1.5 ≤ F ≤ 80MHz



Frequency Range : 80 < F ≤ 170MHz



### **■** Specification Number

Frequency Range : 1.5 ≤ F ≤ 80MHz

(*2)	(*2)	Supply Voltage (V)			
Overall Frequency Tolerance	Operating Temperature Range (°C)	+1.8±0.18	+2.5±0.25	+3.0±0.3	+3.3±0.33
±100×10 <sup>-6</sup>	-40 to +125	NSA3579A	NSA3579B	NSA3579C	NSA3579D
±50×10⁻ <sup>6</sup>	-40 to +105	NSC5004A	NSC5004B	NSC5004C	NSC5004D
±50×10⁻ <sup>6</sup>	-40 to +85	NSC5005A	NSC5005B	NSC5005C	NSC5005D
±30×10 <sup>-6</sup>	-10 to +70	NSC5007A	NSC5007B	NSC5007C	NSC5007D
±20×10 <sup>-6</sup>	-10 to +60	NSC5008A	NSC5008B	NSC5008C	NSC5008D

Frequency Range : 80 < F ≤ 170MHz

(*2)		Supply Voltage (V)			
Overall Frequency Tolerance	Operating Temperature Range (°C)	+1.8±0.18	+2.5±0.25	+3.0±0.3	+3.3±0.33
±100×10-6	-40 to +125	NSC5171A	NSC5171B	NSC5171C	NSC5171D
±50×10⁻ <sup>6</sup>	-40 to +105	NSC5172A	NSC5172B	NSC5172C	NSC5172D
±50×10⁻ <sup>6</sup>	-40 to +85	NSC5009A	NSC5009B	NSC5009C	NSC5009D
±30×10 <sup>-6</sup>	-10 to +70	NSC5011A	NSC5011B	NSC5011C	NSC5011D
±20×10 <sup>-6</sup>	-10 to +60	NSC5012A	NSC5012B	NSC5012C	NSC5012D

Please specify the model name, frequency, and specification number when you order products.

For further questions regarding specifications, please feel free to contact us.